

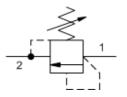


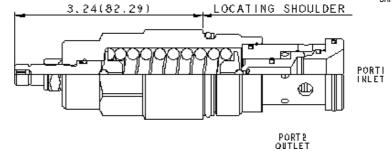
Direct-acting relief valve

SERIES 3 / CAPACITY: 380 L/min. / CAVITY: T-16A



snhy.com/RDHA





CONFIGURATION

L	Control	Standard Screw Adjustment
С	Adjustment Range	1000 - 6000 psi (70 - 420 bar), 1000 psi (70 bar) Standard Setting
N	Seal Material	Buna-N
(none) Material/Coating		Standard Material/Coating

Direct-acting relief cartridges are normally closed, pressure-limiting valves used to protect hydraulic components from pressure transients. When the pressure at the inlet (port 1) reaches the valve setting, the valve starts to open to tank (port 2), throttling flow to limit the pressure rise. These valves are smooth and quiet, essentially zero leak, dirt tolerant, immune to silting and are very fast.

TECHNICAL DATA

NOTE: DATA MAY VARY BY CONFIGURATION. SEE CONFIGURATION SECTION.

Cavity	T-16A
Series	3
Capacity	380 L/min.
Factory Pressure Settings Established at	15 L/min.
Maximum Operating Pressure	350 bar
Maximum Valve Leakage at Reseat	0,7 cc/min.
Response Time - Typical	2 ms
Reseat	>90% of setting
Adjustment - No. of CW Turns from Min. to Max. setting	6
Valve Hex Size	31,8 mm
Valve Installation Torque	203 - 217 Nm
Adjustment Screw Internal Hex Size	4 mm
Locknut Hex Size	15 mm
Locknut Torque	9 - 10 Nm
Seal kit - Cartridge	Buna: 990316007
Seal kit - Cartridge	Viton: 990316006
Model Weight	0.68 kg.

NOTES

CONTROL

U.S. Patent #4,742,846; European Patent Pending

CONFIGURATION OPTIONS

Model Code Example: RDHALCN

L Standard Screw Adjustment

(L) ADJUSTMENT RANGE

(C) SEAL MATERIAL

(N) MATERIAL/COATING

C Tamper Resistant - Factory Set

C 1000 - 6000 psi (70 - 420 bar), 1000 psi (70 bar) Standard Setting

500 - 3000 psi (35 - 210 bar), 1000 psi (70 bar) Standard Setting

W 800 - 4500 psi (55 - 315 bar), 1000 psi (70 bar) Standard Setting

B 300 - 1500 psi (20 - 105 bar), 1000 psi (70 bar) Standard Setting

D 200 - 800 psi (14 - 55 bar), 400 psi (28 bar) Standard Setting

E 100 - 400 psi (7 - 28 bar), 200 psi (14 bar) Standard Setting

S 50 - 200 psi (3,5 - 14 bar), 100 psi (7 bar) Standard Setting

N Buna-N **E** EPDM V Viton

/AP Stainless Steel, Passivated /LH Mild Steel, Zinc-Nickel

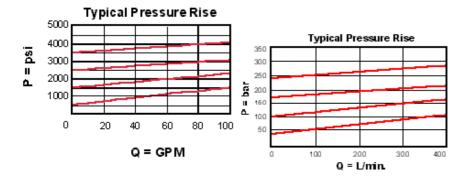
Standard Material/Coating

© 2019 Sun Hydraulics 1 of 2

TECHNICAL FEATURES

- All 2-port relief cartridges (except pilot reliefs) are physically and functionally interchangeable (same flow path, same cavity for a given frame size).
- Will accept maximum pressure at port 2; suitable for use in cross port relief circuits.
- The seals on the adjust screw are exposed to system pressure which means this valve can only be adjusted when the pressure is removed. The setting procedure is; check the setting, remove the pressure, adjust the valve, check the new setting.
- Valve is relatively insensitive to varying oil temperatures and oil borne contamination.
- Select a spring range where the desired relief setting is approximately mid-range to high between the minimum and maximum pressure to ensure maximum valve repeatability.
- Suitable for use in load holding applications.
- Back pressure on the tank port (port 2) is directly additive to the valve setting at a 1:1 ratio.
- Incorporates the Sun floating style construction to minimize the possibility of internal parts binding due to excessive installation torque and/or cavity/cartridge machining variations.

PERFORMANCE CURVES



© 2019 Sun Hydraulics 2 of 2