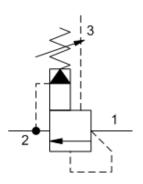


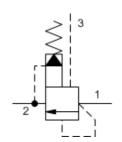
MODEL Ventable, p

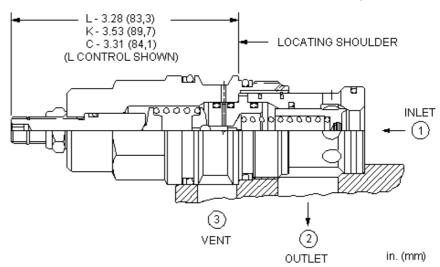
RVGS SERIES 3 /



sunhydraulics.com/model/RVGS







Ventable, pilot-operated, balanced-poppet relief cartridges are normally closed pressure regulating valves. When the pressure at the inlet (port 1) reaches the valve setting, the valve starts to open to tank (port 2), throttling flow to regulate the pressure. They provide a vent port (port 3) that connects between the main piston and pilot stage to provide for remote control by other pilot or 2-way valves. These valves are accurate, have low pressure rise vs. flow, they are smooth and quiet, and are moderately fast.

TECHNICAL DATA

NOTE: DATA MAY VARY BY CONFIGURATION. SEE CONFIGURATION SECTION.

Cavity	T-17A
Series	3
Capacity	200 L/min.
Factory Pressure Settings Established at	15 L/min.
Maximum Operating Pressure	350 bar
Control Pilot Flow	0,25 - 0,33 L/min.
Maximum Valve Leakage at Reseat	0,7 cc/min.
Response Time - Typical	2 ms
Adjustment - No. of CW Turns from Min. to Max. setting	5
Valve Hex Size	31,8 mm
Valve Installation Torque	203 - 217 Nm
Adjustment Screw Internal Hex Size	4 mm
Locknut Hex Size	15 mm
Locknut Torque	9 - 10 Nm
Seal kit - Cartridge	Buna: 990217007
Seal kit - Cartridge	Polyurethane: 990217002
Seal kit - Cartridge	Viton: 990217006
Model Weight	0.63 kg.

© 2019 Sun Hydraulics 1 of 2

CONFIGURATION OPTIONS

Model Code Example: RVGSLAN

(L) ADJUSTMENT RANGE CONTROL (A) SEAL MATERIAL (N) MATERIAL/COATING

L Standard Screw Adjustment

- C Tamper Resistant Factory Set
- K Handknob

A 100 - 3000 psi (7 - 210 bar), 1000 psi (70 bar) Standard Setting

- **B** 50 1500 psi (3,5 105 bar), 1000 psi (70 bar) Standard Setting
- C 150 6000 psi (10,5 420 bar), 1000 psi (70 bar) Standard Setting
- N 60 800 psi (4 55 bar), 400 psi (28 bar) Standard Setting
- Q 60 400 psi (4 28 bar), 200 psi (14 bar) Standard Setting
- W 150 4500 psi (10,5 315 bar), 1000 psi (70 bar) Standard Setting

N Buna-N

E EPDM

V Viton

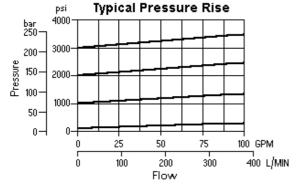
Standard Material/Coating

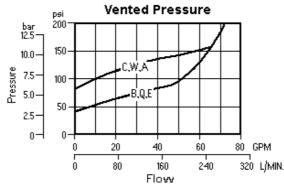
/AP Stainless Steel, Passivated /LH Mild Steel, Zinc-Nickel

TECHNICAL FEATURES

- Because the modulating occurs inside the cartridge, these valves are immune to most of the problems associated with cavitation, namely noise and manifold
- Suitable for use in load holding applications, providing that any valving on the vent port (port 3) is zero leak.
- Cartridges configured with EPDM seals are for use in systems with phosphate ester fluids. Exposure to petroleum based fluids, greases and lubricants will damage the seals.
- Will accept maximum pressure at port 2; suitable for use in cross port relief circuits.
- A remote pilot relief on port 3 (vent) will control the valve below its own setting.
- Valve is relatively insensitive to varying oil temperatures and oil borne contamination.
- Main stage orifice is protected by a 150-micron stainless steel screen.
- Back pressure on the tank port (port 2) is directly additive to the valve setting at a 1:1 ratio.
- Incorporates the Sun floating style construction to minimize the possibility of internal parts binding due to excessive installation torque and/or cavity/cartridge machining variations.

PERFORMANCE CURVES





© 2019 Sun Hydraulics 2 of 2