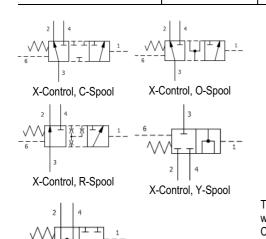
X-Control, Z-Spool

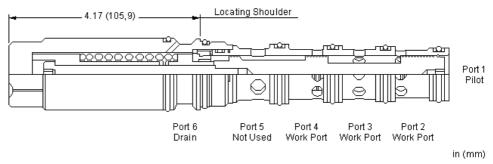
3-way, 2-position, pilot-to-shift, directional valve

SERIES 3 / CAPACITY: 40 gpm / CAVITY: T-53A









Two-position, 3-way directional cartridges are 6-port (port 5 is not used) directional valves that can be configured with up to 5 different spool configurations. The supply port is port 3 and all ports will accept 5000 psi (350 bar). Capacity for these pilot-to-shift valves is dependent on the spool type specified.

#### **TECHNICAL DATA**

NOTE: DATA MAY VARY BY CONFIGURATION. SEE CONFIGURATION SECTION.

Cavity	T-53A
Series	3
Capacity	40 gpm
Minimum Pilot Pressure Required to Shift Valve	160 psi
Pilot Pressure Required for Full Shift at Rated Flow	290 psi
Maximum Operating Pressure	5000 psi
Maximum Valve Leakage at 110 SUS (24 cSt)	2 in <sup>3</sup> /min.@1000 psi
Pilot Volume Displacement	.13 in³
Valve Hex Size	1 1/4 in.
Valve Installation Torque	150 - 160 lbf ft
Seal kit - Cartridge	Buna: 990053007
Seal kit - Cartridge	Viton: 990053006
Model Weight	3.04 lb.

## **CONFIGURATION OPTIONS**

## Model Code Example: DDFGXCN

CONTROL (X) SPOOL CONFIGURATION (C) SEAL MATERIAL (N) MATERIAL/COATING

Not Adjustable C Closed Crossove
O Open Crossover

N Buna-N
V Viton

Standard Material/Coating
/AP Stainless Steel, Passivated
/LH Mild Steel, Zinc-Nickel

R Restricted CrossoverY All Ports Blocked

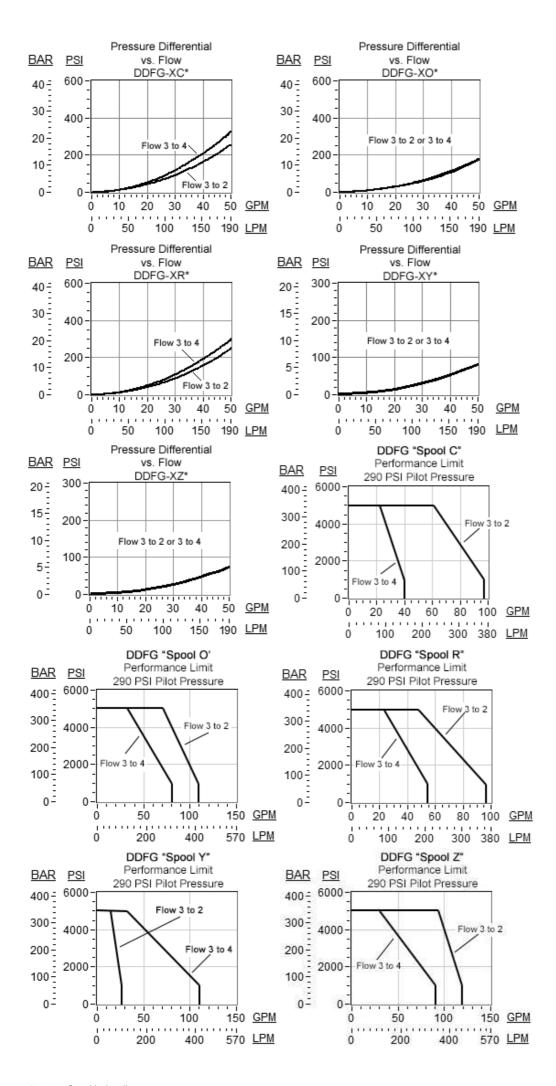
Z All Ports Open

## **TECHNICAL FEATURES**

- Leakage listed in technical data is for each path.
- Pressure at port 6 directly opposes port 1.
- Hardened spool and sleeve provide consistent and low spool leakage rates and excellent wear characteristics.
- Incorporates the Sun floating style construction to minimize the possibility of internal parts binding due to excessive installation torque and/or cavity/cartridge
  machining variations.

# PERFORMANCE CURVES

© 2019 Sun Hydraulics 1 of 2



© 2019 Sun Hydraulics 2 of 2