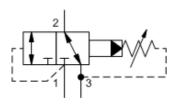




3-way, pilot-operated, directional valve with internal drain to port 3 (1 blocked, 2 to 3 open)

SERIES 1 / CAPACITY: 28 L/min. / CAVITY: T-11A





# sunhydraulics.com/model/DPBC SHOULDER 2.49(63.24) LOCATING PORT I PORT2

#### CONFIGURATION

L	Control	Standard Screw Adjustment	
E	Adjustment Range	25 - 400 psi (1,7 - 28 bar), 200 psi (14 bar) Standard Setting	
N	Seal Material	terial Buna-N	
(none) Material/Coating		Standard Material/Coating	

Pilot-operated, 3-way directional cartridges (1 blocked, 2 to 3 open) are switching devices typically used in moderate flow circuits. They can be used by themselves or to actuate larger pilot-operated directional cartridges or logic cartridges. The valve shifts when the pressure differential between port 1 and port 3 exceeds the setting.

### **TECHNICAL DATA**

NOTE: DATA MAY VARY BY CONFIGURATION. SEE CONFIGURATION SECTION.

Cavity	T-11A
Series	1
Capacity	28 L/min.
Factory Pressure Settings Established at	15 L/min.
Maximum Operating Pressure	350 bar
Control Pilot Flow	0,11 - 0,16 L/min.
Maximum Valve Leakage at 110 SUS (24 cSt)	15 cc/min.@70 bar
Adjustment - No. of CW Turns from Min. to Max. setting	5
Valve Hex Size	22,2 mm
Valve Installation Torque	41 - 47 Nm
Adjustment Screw Internal Hex Size	4 mm
Locknut Hex Size	15 mm
Locknut Torque	9 - 10 Nm
Seal kit - Cartridge	Buna: 990011007
Seal kit - Cartridge	Polyurethane: 990011002
Seal kit - Cartridge	Viton: 990011006
Model Weight	0.15 kg.

**NOTES** 

For Series 1 cartridges configured with an O control (panel mount handknob), a .75 in. (19 mm) diameter hole is required in the panel.

## **CONFIGURATION OPTIONS**

# **Model Code Example: DPBCLEN**

(L) ADJUSTMENT RANGE

(E) SEAL MATERIAL

(N) MATERIAL/COATING

Standard Screw Adjustment

C Tamper Resistant - Factory Set

K Handknob

CONTROL

25 - 400 psi (1,7 - 28 bar), 200 psi (14 bar) Standard Setting

A 100 - 3000 psi (7 - 210 bar), 1000 psi (70 bar) Standard Setting

**B** 50 - 1500 psi (3,5 - 105 bar), 1000 psi (70 bar) Standard Setting

**D** 25 - 800 psi (1,7 - 55 bar), 400 psi (28 bar) Standard Setting

W 150 - 4500 psi (10,5 - 315 bar), 1000 psi (70 bar) Standard Setting

N Buna-N Viton

/AP Stainless Steel, Passivated /LH Mild Steel, Zinc-Nickel

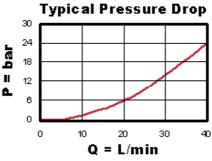
© 2019 Sun Hydraulics 1 of 2

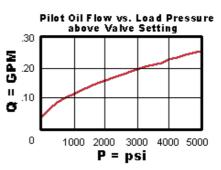
### **TECHNICAL FEATURES**

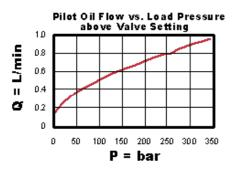
- Pressure at port 3 is directly additive to the setting of the valve. Because of this, port 3 may not be useable as a work port in your circuit. If this is a consideration, the 4 port version of this valve may be a solution.
- · Direct-acting and pilot-operated versions of these valves are interchangeable. They fit the same cavities and have the same flow paths.
- Port 3 can be blocked to prevent the valve from shifting.
- This valve is not bistable; it is capable of modulating between the two positions shown.
- When pilot pressure exceeds the valve setting, pilot flow may be a consideration. See performance curves for pilot consumption vs. load pressure above the valve setting. If this is a problem, the direct acting version of this valve would be a solution.
- Incorporates the Sun floating style construction to minimize the possibility of internal parts binding due to excessive installation torque and/or cavity/cartridge machining variations.

# **PERFORMANCE CURVES**









© 2019 Sun Hydraulics 2 of 2